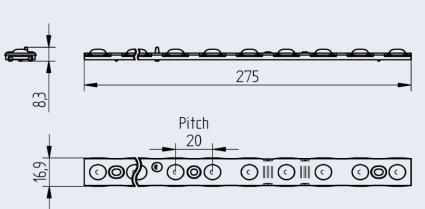
OptiLine Louvre Mini 21

35.314 Pitch dependent linear Lens array - Wide

Preliminary





Specification		
Height	8,3 mm	
Width	16,9 mm	
Length	275 mm	
Weight	14,41 g	
Pkg.	TBC	
Pitch distance	20 mm	
For LED dimensions	2835, 3030	
Material	PMMA	
Colour	clear	
Operating temperatur	max. 70°	

part no 35.314.A003-0

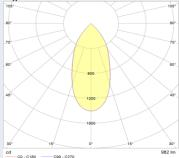
Pitch dependent linear Lens array - Wide

- The 35.314 (1 ft) optics are designed for use with 35.314.A001 (louvre 1 ft).
- Optics and louvre are only available separately.
 Homogeneous color mixing (also with tunable white applications)

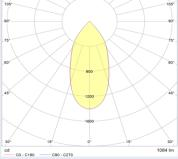
Technical details

- Centering pins for optimal alignment of optics and LED module
- The distance to the circuit board is ensured by the spacers on the optics (1 ft.)
- Fixing the optics and circuit board to the metal sheet by screws (M3 screw)

Light	distribution:	black	louvre



Light distribution: white louvre



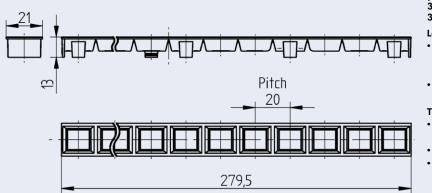
Photometric data		
Measured with LED Type	Tridonic LLE 20x280mm 750lm 940 LV MD ADV1	
Beam angle (FWHM)* (louvre black)	70° / 70°	
Beam angle (FWHM)* (louvre white)	71° / 71°	
Optical efficiency*	73% (louvre black)	
Optical efficiency*	86% (louvre white)	
UGR @ 1100 lm, 1 foot (crosswise)	≤ 19 (louvre black)	
UGR @ 1100 lm, 1 foot (crosswise)	≤ 22 (louvre white)	

*Light distribution, beam angle and efficiency are dependent on the LED in use.

35.314 Louvre 1 ft

Preliminary





part no 35.314.A001-1 black 35.314.A001-0 white

Louvre - 1 ft

For use with pitch dependent linear Lens array 35.314.A002-0
Narrow

35.314.A003-0 Wide

Optics and louvre are only available separately

Technical details

- Centering and positioning pin for aligning the louvre with the optic
- Snap-in hook for attachment of louvre to optics
- Seamless integration into the luminaire housing

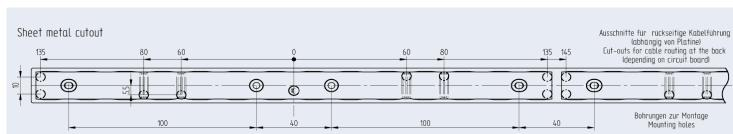
Height	13 mm	
Width	21 mm	
Length	279,5 mm	
Weight	14,67 g	
Pkg.	TBC	
Type of fixing	Snap-into the optics	
Pitch distance	20 mm	
Material	PC	
Colour	black or white	
Operating temperatur	max. 110°	

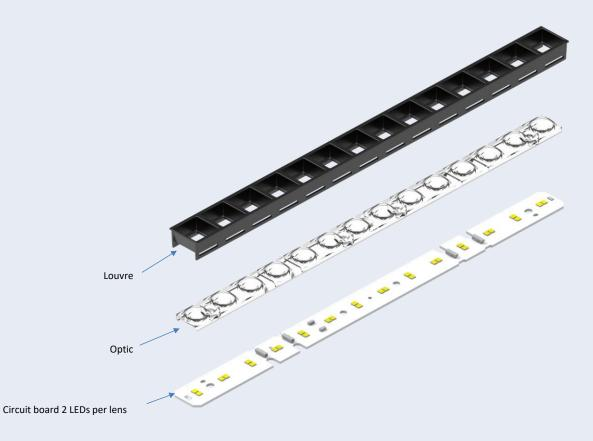


35.314 Louvre 35.314 Louvre 1 ft - Sheet metall cutout

Preliminary







01.2025 Rev. 1.1

This page is only valid in connection with the general information at www.bjb.com/en/General-Information-Products and further information of the specific product at www.bjb.com